

JOB:	
ITEM NO:	

## CORRECTIONAL TRANSPORT DOLLY MODEL 500-2020-Z

## FEATURES AND BENEFITS:

- Sturdy dolly for storage and transport of miscellaneous pans, cup and glass racks, or baskets.
- Base and corner gussets formed of .18 ga stainless steel, welded and riveted for strength and durability.
- Heavy duty 5" swivel casters, two with brakes. Provides mobility when fully loaded. No rust sealed bearings prevent "wheel lock" in wet environments.



500-2020-Z



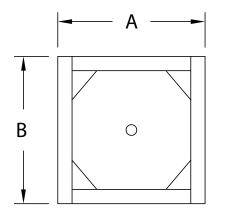
## ACCESSORIES and OPTIONS (Available at extra cost):

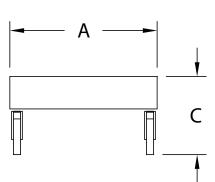
- Rigid Push Handle
- Corner Bumpers
- Various Caster Options

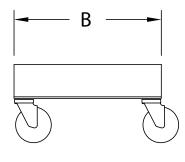
See page H-9 for accessory details.











CRES COR MODEL NO.	PAN SIZE		DIM "A" WIDTH		DIM "B" DEPTH		DIM "C" HEIGHT		WEIGHT ACT.	
	INCHES	ММ	INCHES	ММ	INCHES	ММ	INCHES	ММ	LBS	KG
500-2020-Z	20 x 20	510 x 510	20-5/8	525	20-5/8	525	8-7/8	225	19	9

ALL STAINLESS STEEL CONSTRUCTION.

## BASE:

- •Base and corner gussets: 18 ga. stainless steel, formed and welded.
- •Casters: 5" dia., swivel, modulus tires, 1-1/4 wide, load cap. 250 lbs. each, temp. range -45°/+180°F. Delrin bearings. Two casters equipped with brakes.

